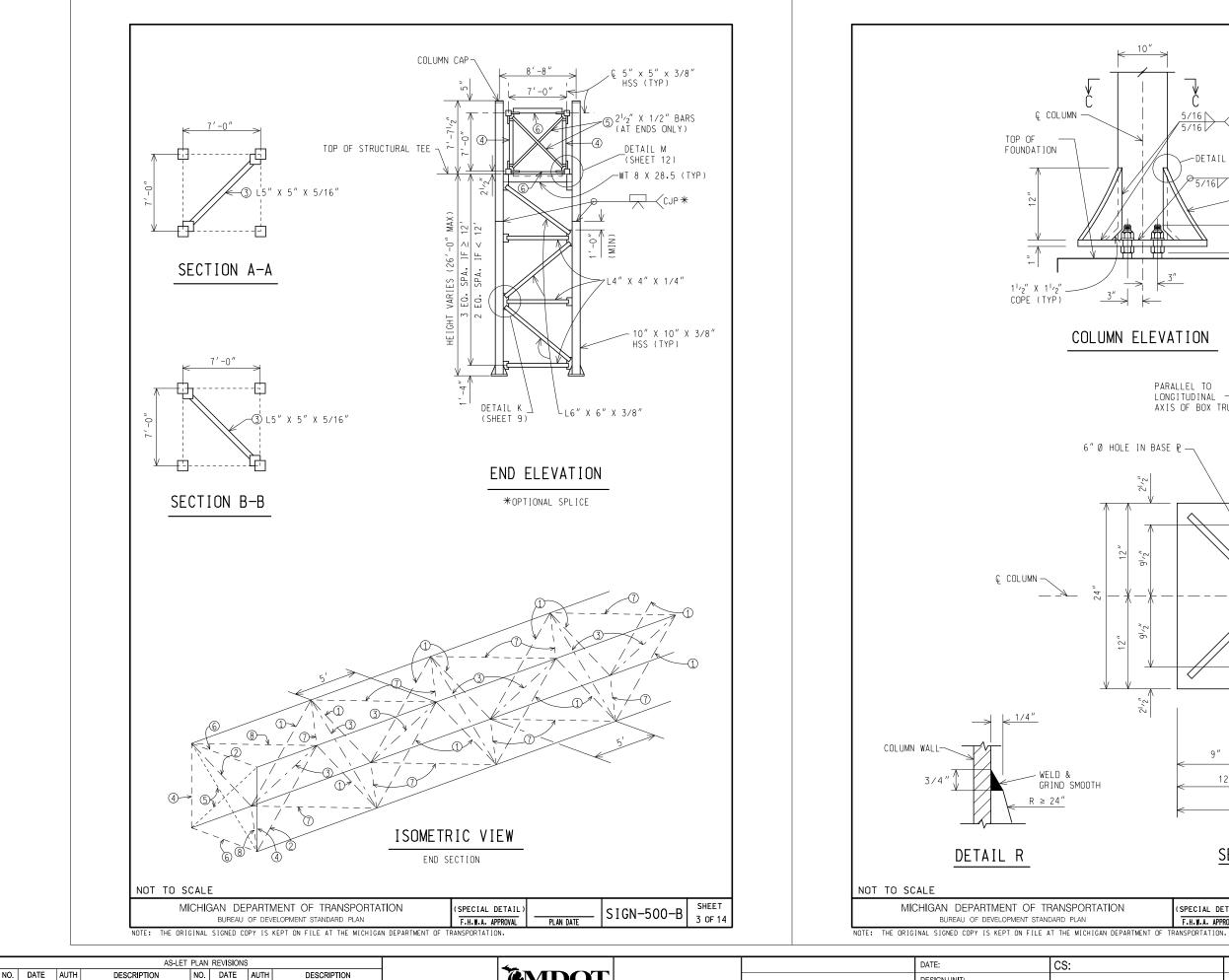


Γ					TRUS	S DATA				
	TRUSS SPAN (FT)	L1 (FT)	L2 (FT)	L3 (FT)	L4 (FT)	L5 (FT)	CAMBER (IN)	BOX TRUSS	ESTIMATED WEIGHT (LBS/FT)	
\vdash	105	22.5	20	20	20	22.5	1 7/8	7'-0" × 7'-0"	206	
	110	22.5	20	25	20	22.5	2	7'-0" × 7'-0"	206	
	115	22.5	25	20	25	22.5	21/4	7'-0" × 7'-0"	206	
	120	27.5	20 25	25 20	20 25	27.5	2 ¹ /2 2 ⁵ /8	7'-0" x 7'-0" 7'-0" x 7'-0"	206	
Α[THE CENTE RUSS IS ±2	R OF THE ASSEMBLE 5%	D TRUSS PRIOR I	U
) SPECIFICATONS F CURRENT EDITION.	OR STRUCTURAL	
	WELDIN	G CODE-S1	FEEL (AS M		BY THE CU	RRENT 125	SP-707A - S	′(AWS) D1.1:2010 STRUCTURAL STEEL		
			REA IS 500 /E THE TOP		EET FOR	NO MORE T	HAN THREE	SIGNS. MAXIMUM 6	FODT SIGN	
	HDG AL	L FASTENE		ENTS PER /				PRIOR TO BOLTED A PLATES, STIFFENE		
	OTHERW	ISE STATE	ED. PROVI	DE HIGH S'	FRENGTH B	OLTS, NUT	'S, AND WAS	OR ALL CONNECTIO GHERS IN ACCORDAN DNSTRUCTION:	NS UNLESS CE WITH	
				TH BOLTS E TIONS FOR			METHOD PE	R SUBSECTION 707	.03.D OF THE	
	DO NOT	LIFT THE	E TRUSS B'	Y THE WEB	MEMBERS.					
	TO ASS FLANGE	URE OBTAI	INING FULL	CONTACT	IN THE R	ELAXED AS	SEMBLED PO	HE FLANGES ARE CO DSITION PRIOR TO ATTEMPT TO CLOSE	SNUGGING UP THE	
			ION LENGTH) SPLICES		FED MAY B	E INCREAS	SED IN 5 FO	DOT INCREMENTS TO	REDUCE THE	
								ATION FROM THE D RE FABRICATION.	ETAILS SHOWN	
	(CWI). TEST (NONDES	ALL FILL MT) INSPE TRUCTIVE	ET WELDS CTED BY / TESTING	(EXCEPT E A TECHNIC (ASNT) LE'	END CAP A IAN QUALI /EL II. A	ND COLUMN FIED IN A LL COMPLE	I CAP WELDS ACCORDANCE TE JOINT F	AN AWS CERTIFIED) MUST BE 25 PER WITH AMERICAN SO PENETRATION (CJP) FIED IN ACCORDAN	CENT MAGNETIC P CIETY OF WELDS MUST BE	ARTICLE 100
	SEE CU	RRENT MDC	DT SIGN SU	JPPORT TYP	PICAL PLA	N SIGN-60	0-SERIES F	OR SIGN FOUNDATI	ON.	
	SEE CU	RRENT MDC	DT SIGN SU	JPPORT TYP	PICAL PLA	N SIGN-70	0-SERIES F	OR SIGN CONNECTI	ON.	
	BASE P	LATE (P)	WARPAGE N	MUST NOT E	EXCEED 1/	16 INCH F	PER FOOT.			
	HSS DE	NOTES HOL	LOW STRU	CTURAL SH	APE.					
~										
	CHIGAN	DEPART	MENT OF	TRANSPO		<u> </u>	SPECIAL DE			SHEET
	BUF	REAU OF DEV	ELOPMENT ST	ANDARD PLAN			F.H.W.A. APPR	_	- SIGN-500	
IG	INAL SIGN	ED COPY IS	KEPT ON FILE	AT THE MIC	HIGAN DEPAR	IMENT OF TR	ANSPORTATION.			

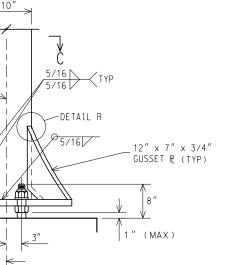
NOT 1

NOTE: TH

							 -	 				
AS-LET PLAN REVISIONS NO. DATE AUTH DESCRIPTION NO. DATE AUTH DESCRIPTION							**		DATE:	CS:	DRAWING	SHEET
NO.	DATE	AUTH DES	SCRIPTION NO	. DATE A	JTH DESCRI	RIPTION	WDOT		DESIGN UNIT:	INI		-
							Michigan Department of Transportation	FILE:	TSC:	JN:	-	



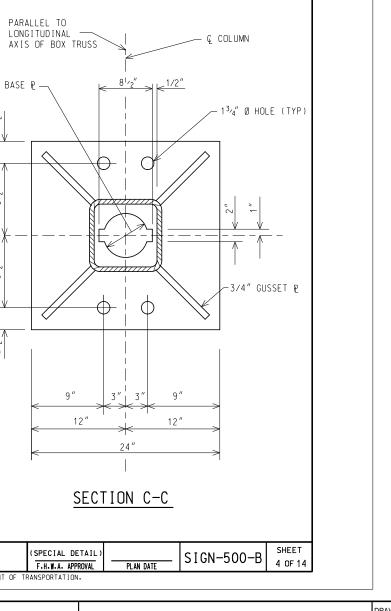
-LET	PLAN	REVISIONS	S		4 -			DATE:	CS:
	NO.	DATE	AUTH	DESCRIPTION		ר 		DESIGN UNIT:	
					Michipan Department of Transportation				JN:
							FILE:	TSC:	



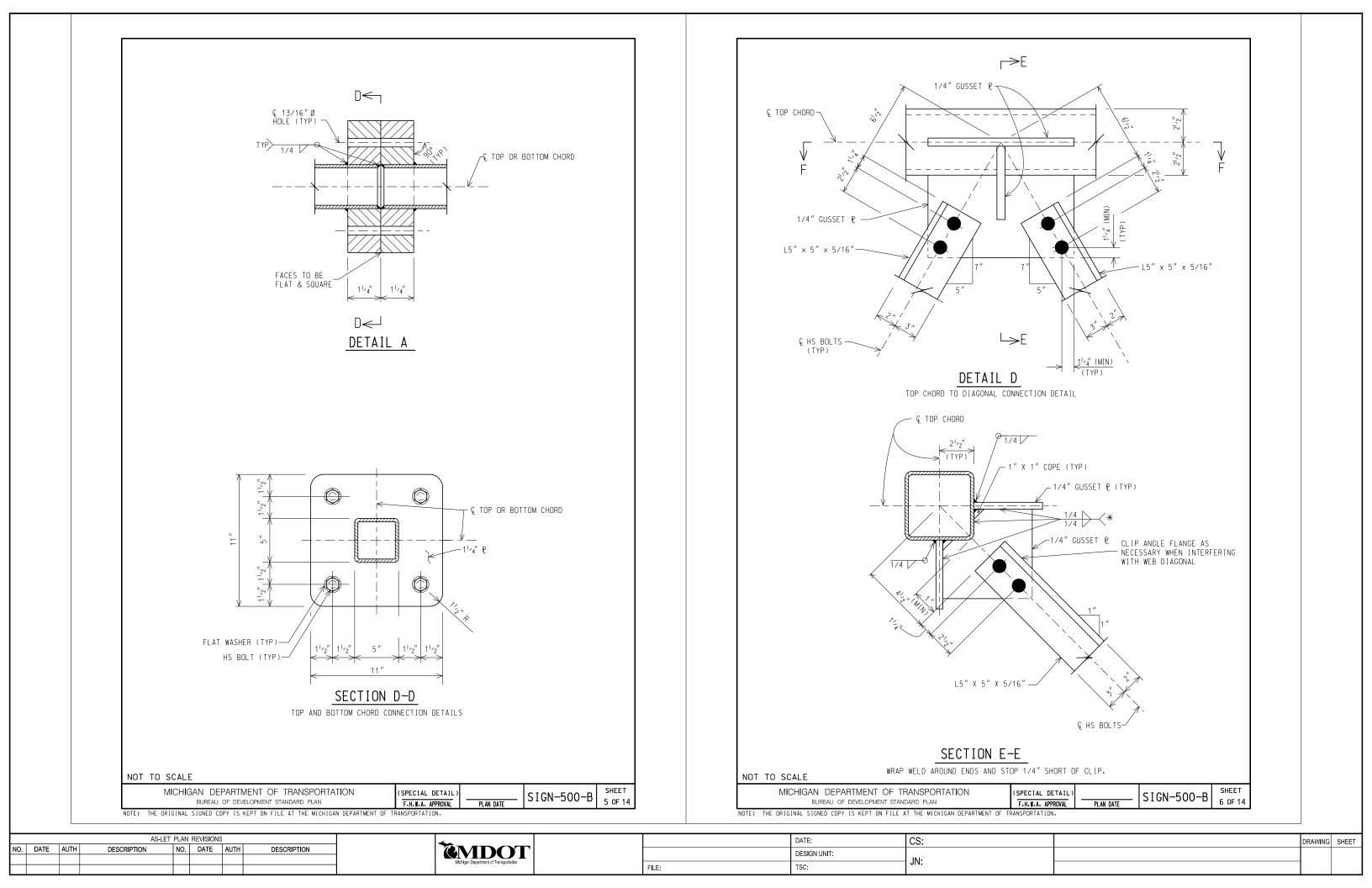


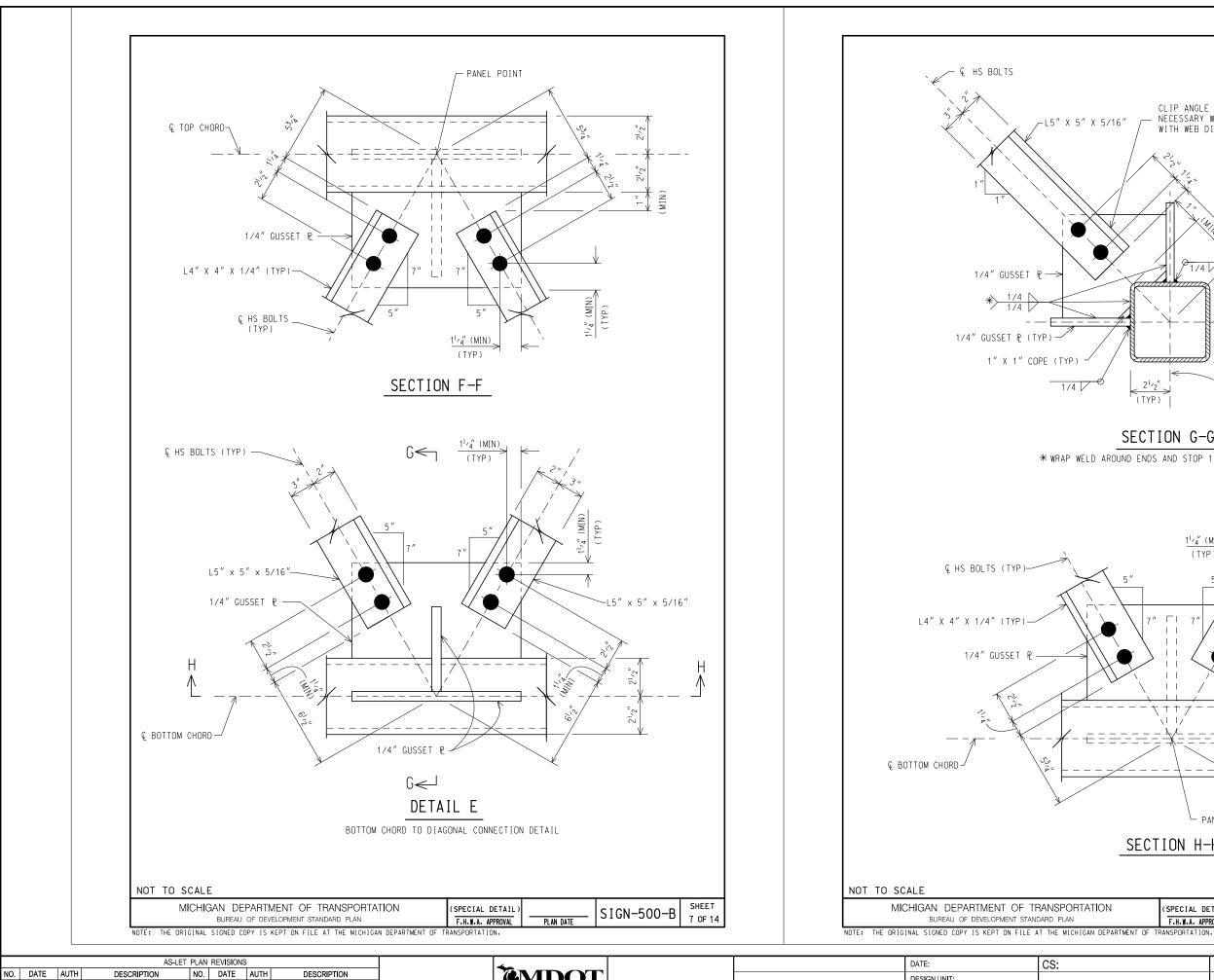
31, "

21,2

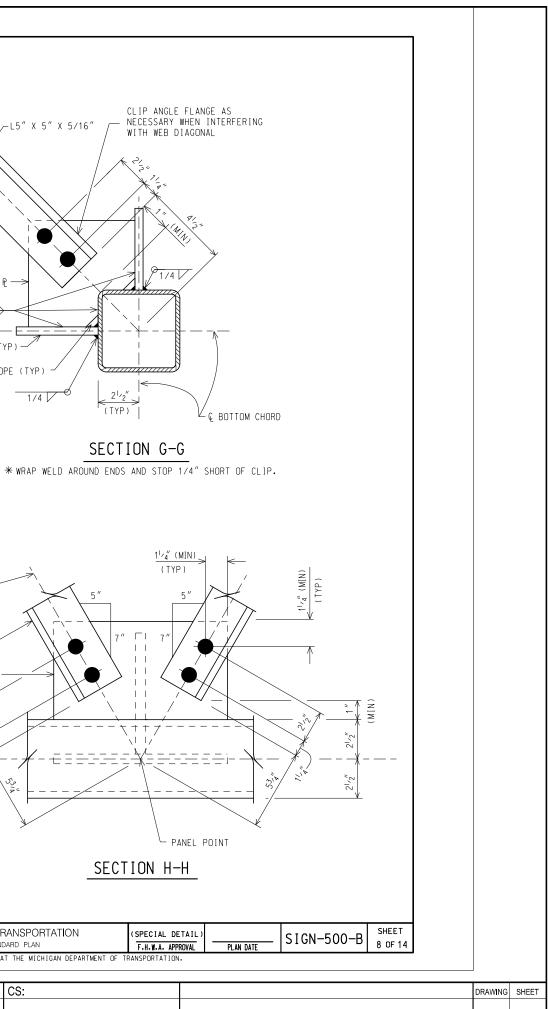


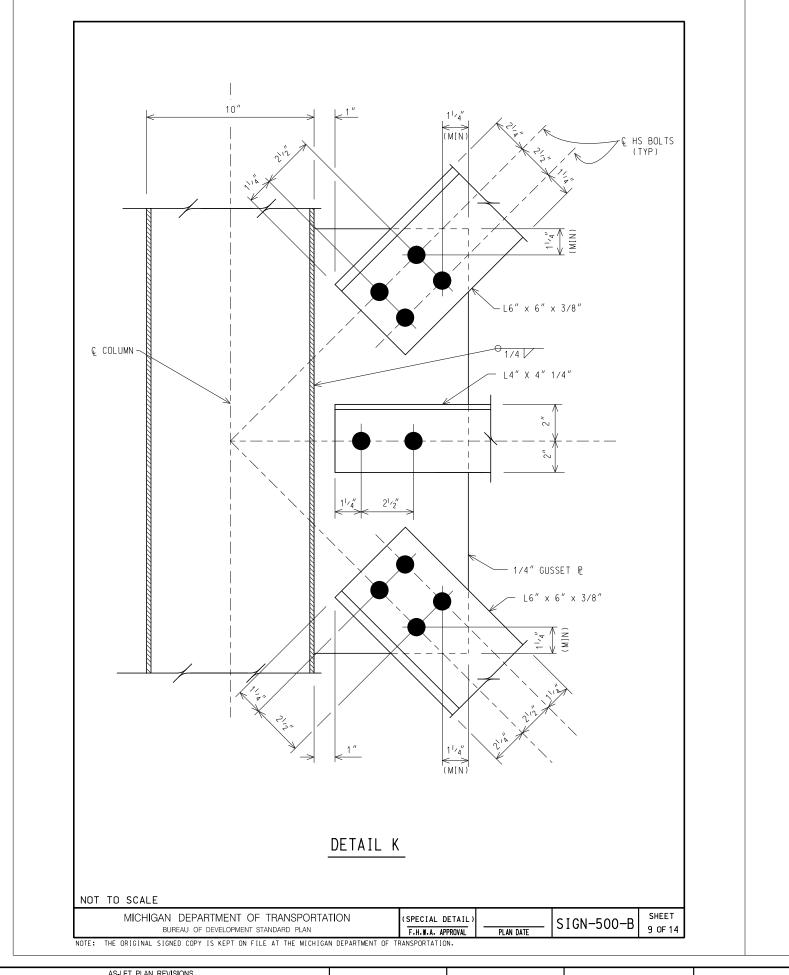
	DRAWING	SHEET

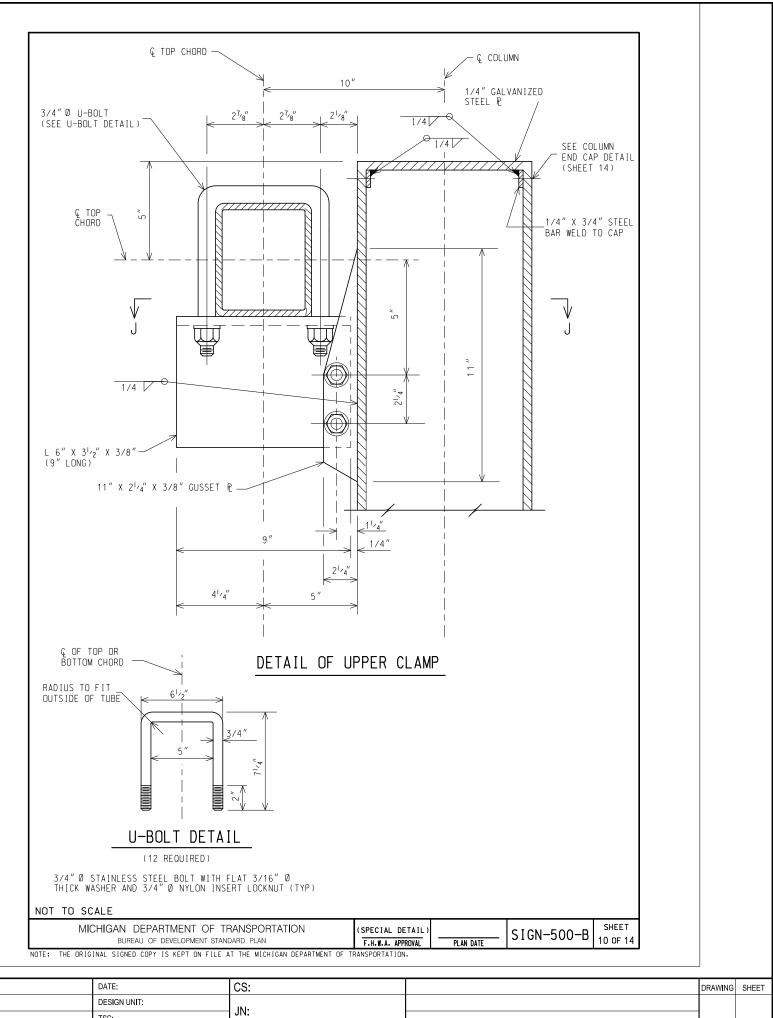




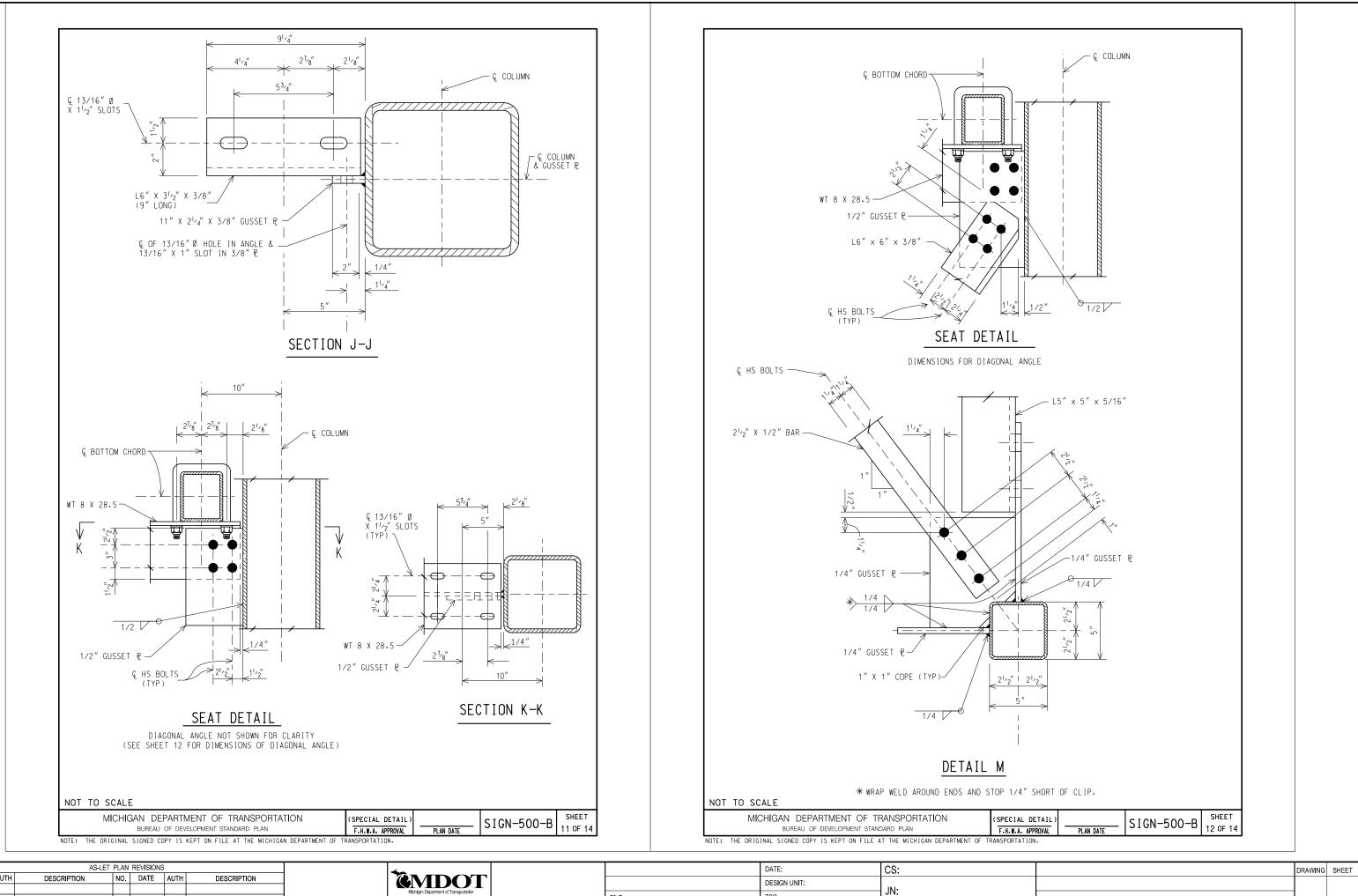
	AS-LET I	AS-LET PLAN REVISIONS DESCRIPTION NO. DATE AUTH DESCRIPTION					<u>*</u> -			CS:
ł	DESCRIPTION	NO.	DATE	AUTH	DESCRIPTION		CMDOT		DESIGN UNIT:	
							Michigan Department of Transportation			JN:
Τ								FILE:	TSC:	1







			AS-LET	PLAN	REVISION	S		4 -		DATE:	CS:
10.	DATE	AUTH	DESCRIPTION	NO.	DATE	AUTH	DESCRIPTION	WIDOT		DESIGN UNIT:	
								Michigan Department of Transportation			JN:
									FILE:	TSC:	



		AS-LET	PLAN	REVISION	S		6 .		DATE:	CS:
DATE	AUTH	DESCRIPTION	NO.	DATE	AUTH	DESCRIPTION	EMDOT		DESIGN UNIT:	
							Michigan Department of Transportation			JN:
								FILE:	TSC:	

NO.

		ΝΟΤ ΤΟ	SCALE					В						NOT TO SC	ALE		
			1	BUREAU (OF DEVE	LOPMENT STANDARD PLAN		(SPECIAL DETAIL) F.H.W.A. APPROVAL PLAN DATE SIGN-500-B 13 OF 14 TMENT OF TRANSPORTATION.					N	-	BUREAU OF DEVELO	OPMENT STANDA	RD PLAN
DATE	AUTH					DESCRIPTION	_	-							DATE:	(CS:
DATE		DESCRIPTION		Ditte	7.0111	BEGORI HON	-		Michigan Department of Transportation			FILE:			DESIGN UNIT: TSC:		JN:
	DATE	DATE AUTH	NOTE: THE	NOTE: THE ORIGINAL ST AS-LET PLAN RI	MICHIGAN DEF BUREAU O NOTE: THE ORIGINAL SIGNED CO AS-LET PLAN REVISIONS	MICHIGAN DEPARTM BUREAU OF DEVE NOTE: THE ORIGINAL SIGNED COPY IS K AS-LET PLAN REVISIONS	NOT TO SCALE MICHIGAN DEPARTMENT OF TRANSPOR BUREAU OF DEVELOPMENT STANDARD PLAN NOTE: THE ORIGINAL SIGNED COPY IS KEPT ON FILE AT THE MICHI AS-LET PLAN REVISIONS	NOT TO SCALE MICHIGAN DEPARTMENT OF TRANSPORTATION BUREAU OF DEVELOPMENT STANDARD PLAN NOTE: THE ORIGINAL SIGNED COPY IS KEPT ON FILE AT THE MICHIGAN DEPARTMENT OF TRANSPORTATION AS-LET PLAN REVISIONS	NOT TO SCALE MICHIGAN DEPARTMENT OF TRANSPORTATION (SPECIAL DETAIL BUREAU OF DEVELOPMENT STANDARD PLAN NOTE: THE ORIGINAL SIGNED COPY IS KEPT ON FILE AT THE MICHIGAN DEPARTMENT OF TRANSPORTATION. AS-LET PLAN REVISIONS AS-LET PLAN REVISIONS DATE AUTH DESCRIPTION NO. DATE AUTH DESCRIPTION	NOT TO SCALE NOT TO SCALE NICHIGAN DEPARTMENT OF TRANSPORTATION BUREAU OF DEVELOPMENT STANDARD PLAN NOTE: THE ORIGINAL SIGNED COPY IS KEPT ON FILE AT THE MICHIGAN DEPARTMENT OF TRANSPORTATION. AS-LET PLAN REVISIONS	MICHIGAN DEPARTMENT OF TRANSPORTATION (SPECIAL DETAIL) BUREAU OF DEVELOPMENT STANDARD PLAN (SPECIAL DETAIL) NOTE: THE ORIGINAL SIGNED COPY IS KEPT ON FILE AT THE MICHIGAN DEPARTMENT OF TRANSPORTATION. AS-LET PLAN REVISIONS DATE AUTH DESCRIPTION NO. DATE AUTH DESCRIPTION	BOTTOM WINDBRACING PLAN MOT TO SCALE BOTTOM WINDBRACING PLAN MICHIGAN DEPARTMENT OF TRANSPORTATION BUREAU OF DEVELOPMENT STANDARD PLAN (SPECIAL DETAIL) F.H.W.A: APPROVAL PLAN DATE SHEET 13 OF 14 NOTE: THE ORIGINAL SIGNED COPY IS KEPT ON FILE AT THE MICHIGAN DEPARTMENT OF TRANSPORTATION. STONDOT SHEET 13 OF 14 DATE AUTH DESCRIPTION STONDOT	A SECTION L -L SECTION L -L BOTTOM WINDBRACING PLAN MICHIGAN DEPARTMENT OF TRANSPORTATION BUTECAL DETAIL BUTENUE OF DEVELOPMENT STANDARD PLAN NOTE: THE ORIGINAL SIGNED COPY IS KEPT ON FILE AT THE MICHIGAN DEPARTMENT OF TRANSPORTATION. AS-LET PLAN REVISIONS DATE AUTH DESCRIPTION DATE AUTH DESCRIPTION	A SECTION L-L NOT TO SCALE NOT TO SCALE MICHIGAN DEPARTMENT OF TRANSPORTATION BUTTOM WINDBRACING PLAN MICHIGAN DEPARTMENT OF TRANSPORTATION BUTTOM WINDBRACING PLAN NOTE: THE ORIGINAL SIGNED COPY IS KEPT ON FILE AT THE MICHIGAN DEPARTMENT OF TRANSPORTATION. AS-LET PLAN REVISIONS DATE AUTH DESCRIPTION DATE AUTH DESCRIPTION	NOT TO SCALE NOT TO SCALE MICHIGAN DEPARTMENT OF TRANSPORTATION BOTTOM WINDBRACING PLAN MICHIGAN DEPARTMENT OF TRANSPORTATION BUREAU OF DEVELOPMENT STANDARD PLAN NOT : THE ORIGINAL SIGNED COPY IS KEPT ON FILE AT THE MICHIGAN DEPARTMENT OF TRANSPORTATION. AS-LET PLAN REVISIONS DATE AUTH DESCRIPTION DATE AUTH DESCRIPTION	NOT TO SCALE NOT TO SCALE MICHIGAN DEPARTMENT OF TRANSPORTATION BUREAU OF DEVELOPMENT STANDARD PLAN (special detail) F.H.V.A. APPROVAL SIGN-500-B SHEET 13 OF 14 NOT: THE ORIGINAL SIGNED COPY IS KEPT ON FILE AT THE MICHIGAN DEPARTMENT OF TRANSPORTATION. NOT: NOT: THE ORIGINAL SIGNED COPY IS KEPT ON FILE AT THE MICHIGAN DEPARTMENT OF TRANSPORTATION. AS-LET PLAN REVISIONS DATE DATE: MEMODIC COPY IS KEPT ON FILE AT THE MICHIGAN DEPARTMENT OF TRANSPORTATION. DATE: MEMODIC COPY IS KEPT ON FILE AT THE MICHIGAN DEPARTMENT OF TRANSPORTATION. DATE: DESIGN UNIT:	Mot to scale Not to scale Michigan department of transportation (special detail) Bureau of development standard plan (special detail) Note: the original signed copy is kept on file at the michigan department of transportation. Sign date Mate Aster plan revisions Date: Date Auth Description Date Auth Description

